

COMMUNITY HEALTH CENTERS

- AltaMed Health Services
- Asian Pacific Health Care Venture
- Buddhist Tzu Chi Medical Fdn
- Center for Family Health & Ed
- Central City CHC
- ChapCare (now AltaMed)
- Chinatown Service Center
- Complete Care CHC
- East Valley CHC
- El Proyecto del Barrio
- Garfield Health Center
- Herald Christian Health Center
- Mission City Community Network
- ParkTree CHC
- Planned Parenthood LA
- Planned Parenthood P&SGV
- Pomona Valley Hospital Med Center
- Saint John Medical Clinic
- San Antonio CHC
- Southern California Medical Center
- TL Health Care Fdn
- Tri-State CHC
- Unicare CHC
- Via Care CHC

LOS ANGELES COUNTY DISTRICT 22 SENATOR SUSAN RUBIO

(2022 DATA)*



23
ORGANIZATIONS



51 SITES**



198,027 PATIENTS



689,185 ENCOUNTERS

COMMUNITY HEALTH CENTERS...

ARE THE FOUNDATION OF THE SAFETY NET^

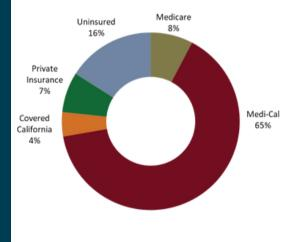
89% of patients are covered by public insurance or are uninsured

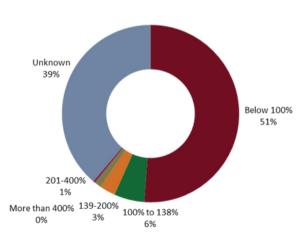
CARE FOR UNDER-RESOURCED COMMUNITIES

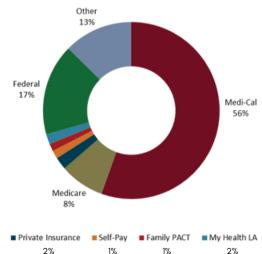
60% of patients have low incomes (under 200% FPL)

RECEIVE REVENUE FROM MULTIPLE SOURCES

56% of health center revenue comes from Medi-Cal (Medicaid)







^{*}California Department of Health Care Access and Information (HCAI) 2022 Primary Care Clinic Annual Utilization Data.

ccalac.org | eccalac Member Driven. Patient Focused.

^{**}HCAI 2022 data and the National Association of Community Health Centers. ^HCAI 2021 Primary Care Clinic Annual Utilization Data.